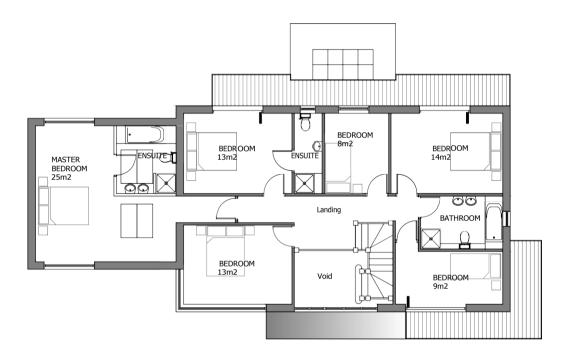
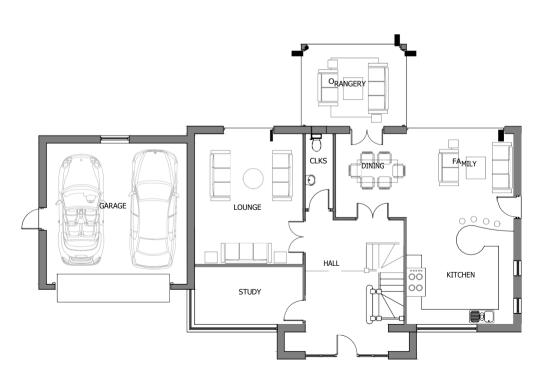


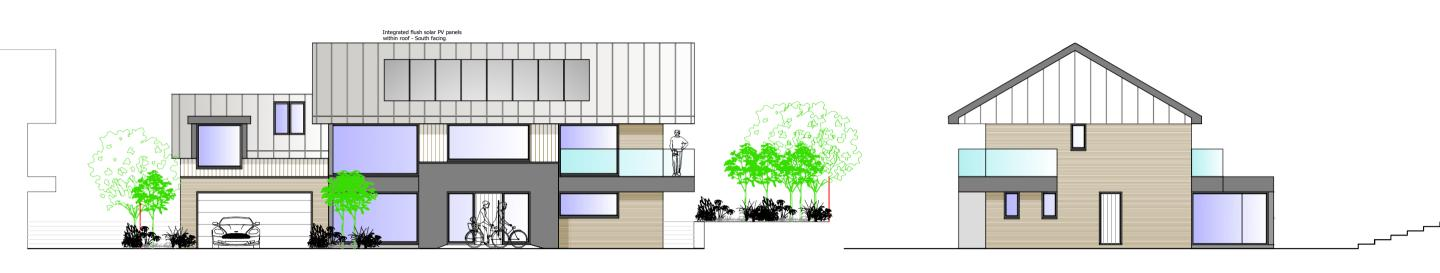
ROOF PLAN



FIRST FLOOR PLAN 120m2



GROUND FLOOR PLAN 110m2 PLOT 2 TOTAL FLOOR AREA 230m2



FRONT ELEVATION - PLOT 2



REAR ELEVATION - PLOT 2



SIDE ELEVATION - PLOT 2

Notes:

Report all discrepancies, errors and omissions.

Verify all dimensions on site before commencing any work on site or preparing shop drawings.

All materials, components and workmanship are to comply with the relevant British Standards, Codes of Practice, and appropriate manufacturers recommendations that from time to time shall apply.

For all specialist work, see relevant drawings.

This drawing and design are copyright of the mark carter design.

SIDE ELEVATION - PLOT 2

