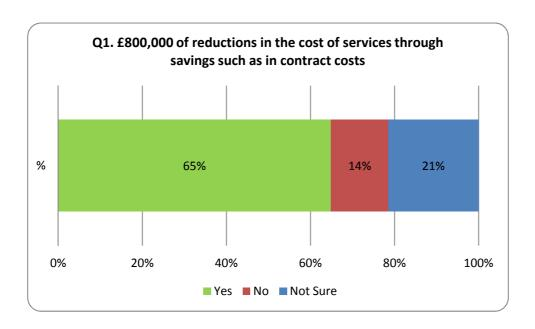
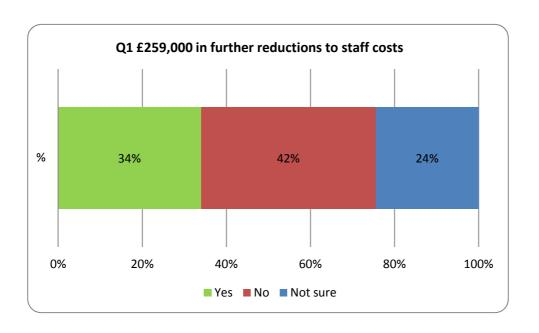
Q1. £800,000 of reductions in the cost of services through savings		
such as in contract costs	%	Total
Yes	65%	109
No	14%	23
Not Sure	21%	36
Grand Total		168

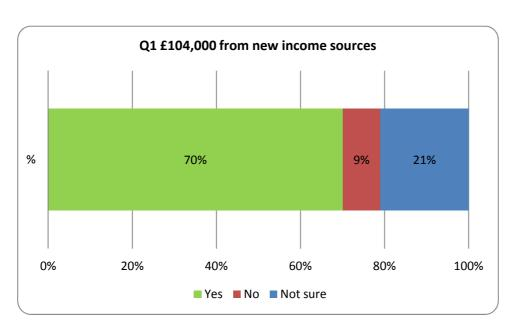


Q1 £259,000 in further reductions to staff costs	%	Total
Yes	34%	57
No	42%	70
Not sure	24%	41
Grand Total		168



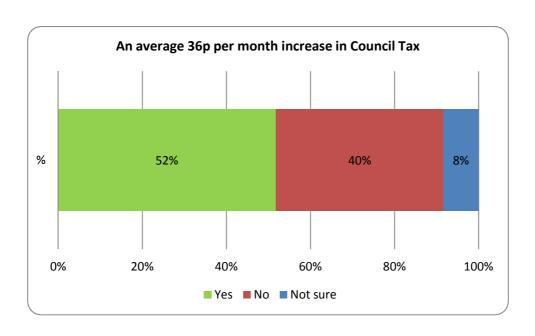
### **CONSULTATION RESPONSES**

Q1 £104,000 from new income		
sources	%	Total
Yes	70%	117
No	9%	15
Not sure	21%	35
Grand Total		167



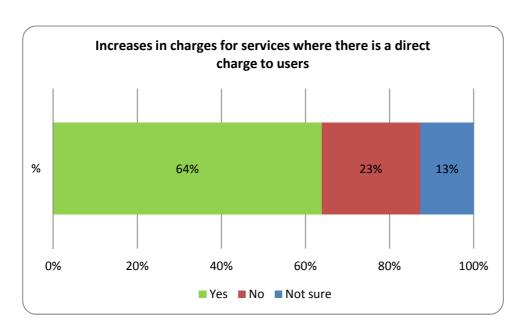
# Question 2

An average 36p per month increase in Council Tax	%	Total
Yes	52%	87
No	40%	67
Not sure	8%	14
Grand Total		168



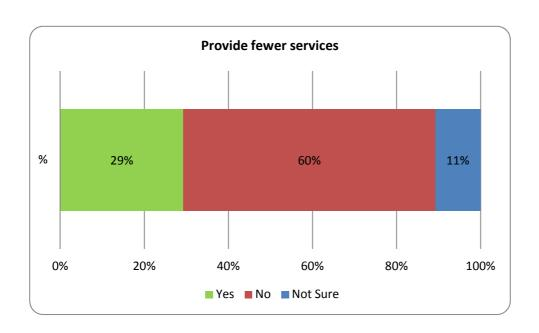
## **CONSULTATION RESPONSES**

Increases in charges for services where there is a direct charge to		
users	%	Total
Yes	64%	106
No	23%	39
Not sure	13%	21
Grand Total		166

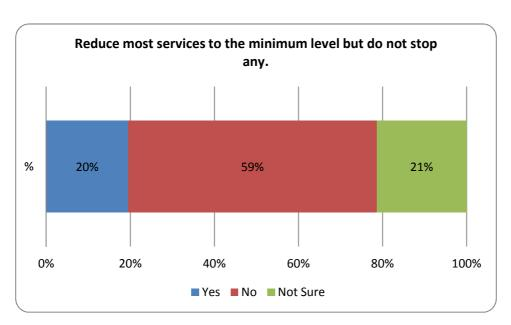


Q3

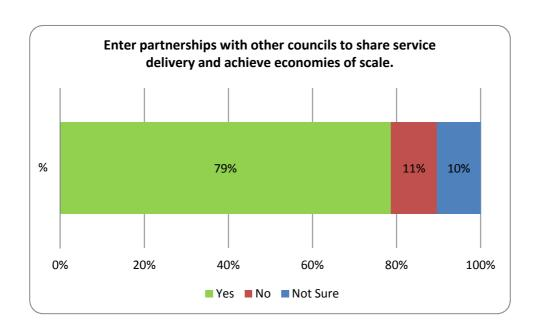
Provide fewer services	%	Total
Yes	29%	49
No	60%	100
Not Sure	11%	18
Grand Total		167



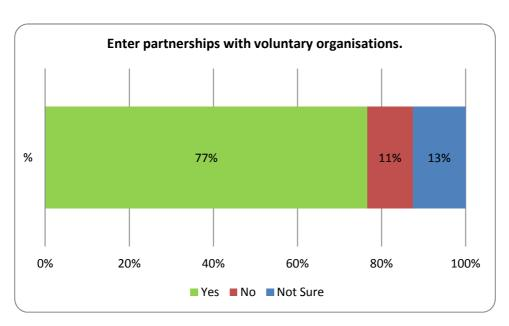
Reduce most services to the minimum level but do not stop any.	%		Total
Yes		20%	32
No		59%	97
Not Sure		21%	35
Grand Total			164



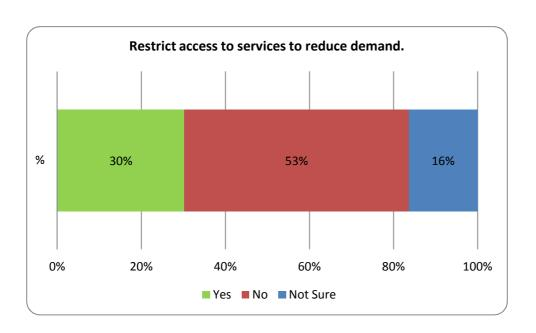
Enter partnerships with other councils to share service delivery and achieve economies of scale.	%		Total
Yes		79%	129
No		11%	18
Not Sure		10%	17
Grand Total		•	164



Enter partnerships with voluntary organisations.	%	Total
Yes	77%	128
No	11%	18
Not Sure	13%	21
Grand Total		167

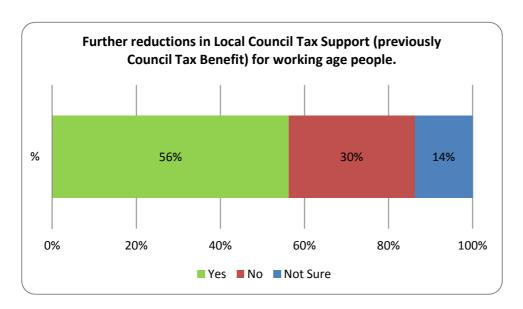


Restrict access to services to		
reduce demand.	%	Total
Yes	30	% 50
No	53	% 88
Not Sure	16	% 27
Grand Total		165



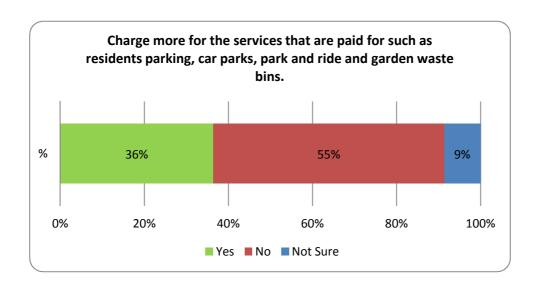
### **CONSULTATION RESPONSES**

Further reductions in Local Council Tax Support (previously		
Council Tax Benefit) for working		
age people.	%	Total
Yes	56%	94
No	30%	50
Not Sure	14%	23
Grand Total		167

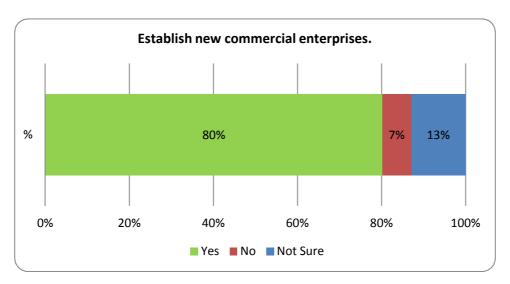


Q4.

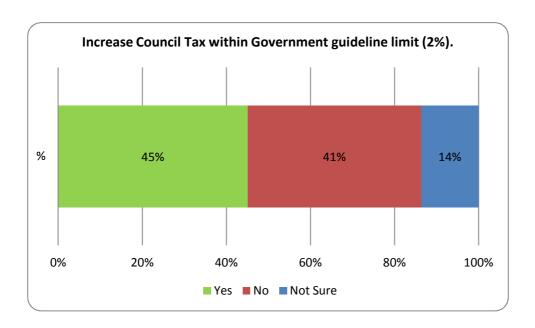
Charge more for the services that are paid for such as residents parking, car parks, park and ride and garden waste bins.	%	Total
Yes	36%	59
No	55%	89
Not Sure	9%	14
Grand Total		162



Establish new commercial enterprises.	%	Total
Yes	80%	130
No	7%	11
Not Sure	13%	21
Grand Total		162



Increase Council Tax within Government guideline limit (2%).	%	Total
Yes	45%	73
No	41%	67
Not Sure	14%	22
Grand Total		162



Increase Council Tax above the limit.	%		Total
Yes		8%	13
No		83%	134
Not Sure		9%	15
Grand Total			162

